Product data sheet

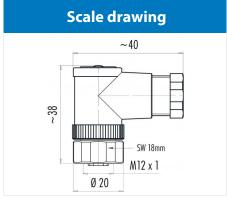
Automation technology - sensors and actuators

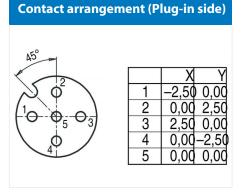


Product description M12-A female angled connector, Contacts: 5, 6.0 - 8.0 mm, not shielded, screw clamp, IP67, UL

M12-A series 713 Order number 99 0436 292 05







You can find the component part drawing and assembly instructions on the next page.

Technical data

General values

Connector design Connector locking system Termination Wire gauge (mm) Wire gauge (AWG) Cable outlet Upper limit temperature Lower limit temperature Customs tariff number Packaging Unit

Cable data

Approval 1

female angled connector 100

screw screw clamp max. 0.75 mm² max. 18 6.0 - 8.0 mm 85 °C – 40 °C 85369010

UL

Material

Contact material Contact plating Contact body material Housing material Locking material REACH SVHC

Electrical values

Rated current (40 °C)

Rated impulse voltage

Overvoltage category

Insulation resistance

Degree of protection

Mechanical operation

Insulating material group

Rated voltage

Pollution degree

EMC compliance

4 A (3 A UL) 60 V 1500 V П $> 10^{8} \, \Omega$ not shielded > 100 Mating cycles

CuZn (brass) Au (gold) PA PA stainless steel

CAS 96-45-7

(Imidazolidine-2-thione) CAS 7439-92-1 (Lead)

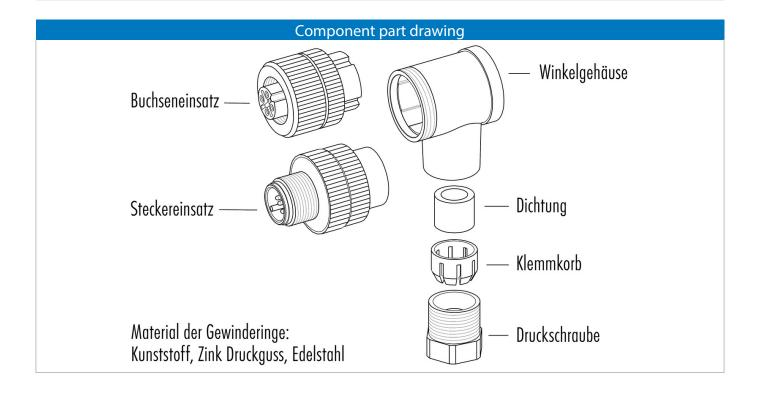
Product data sheet

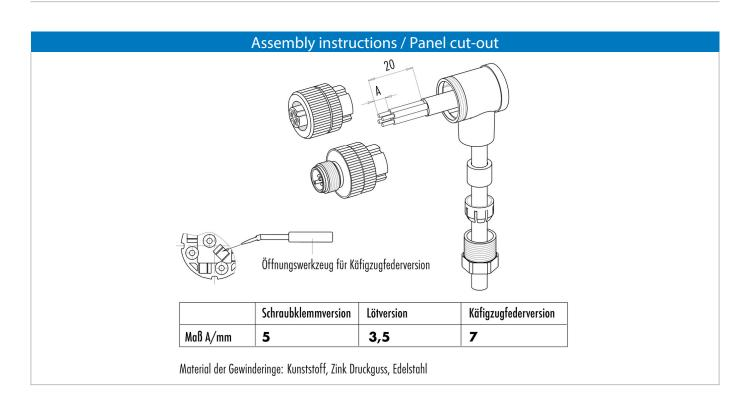
Automation technology - sensors and actuators



Product description M12-A female angled connector, Contacts: 5, 6.0 - 8.0 mm, not shielded, screw clamp, IP67, UL

Area M12-A series 713 Order number 99 0436 292 05





Product data sheet

Automation technology - sensors and actuators



Product description M12-A female angled connector, Contacts: 5, 6.0 - 8.0 mm, not shielded, screw clamp, IP67, UL

Area M12-A series 713
Order number 99 0436 292 05

Security notices

The connectors are designed for use in plant, control system and electrical equipment. The end user is responsible for checking whether the connectors are suitable for use in other applications.

Connectors with degree of protection IP 67 and IP 68 are not suitable for use under water. When used outdoors, the connectors must be separately protected against corrosion. For further information about IP degrees of protection refer to 'Technical support' in the Download Centre.

To lock the cable connector to the equipment connector, the threaded ring is tightened until it is 'finger-tight' (approx. 50 cNm).